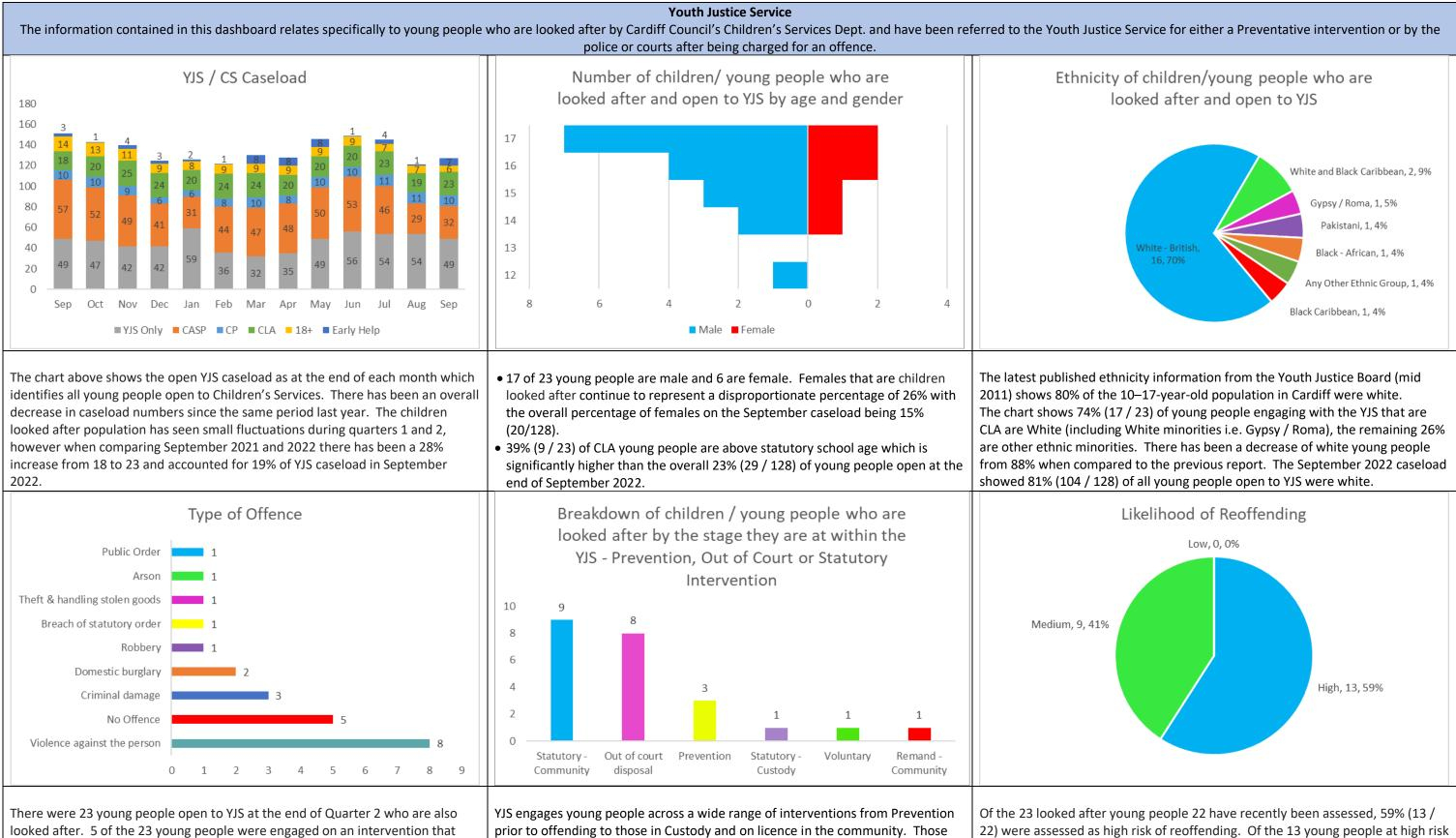


CPAC Dashboard Quarter 2 2022-23



was not linked to an offence. 18 of the 23 young people had committed offences with the most prevalent main offence type being violence against the person 8 / 18 (44%). 5/8 (63%) of these offences involved offensive weapons. When compared to the whole YJS caseload 15 / 38 (39%) of violence against the person and robbery offences involved an offensive weapon.

young people remanded into custody automatically have CLA status. The chart shows 39% (9 / 23) were statutory community interventions being either a Youth Rehabilitation or Referral Order. 35% (8 / 23) were engaged on Out of Court Disposals. This is a pre-court outcome, 5 / 8 were of a diversionary nature.

of reoffending 62% (8 / 13) were being reviewed at either risk management or high risk panels.

CPAC Dashboard Quarter 2 2022-23

				Education			
			S	pecial Educational Needs (SEN) and Additional Learning Needs	(ALN):	Exc	clusions:
1 The n after:	umber and percentage of Cardiff children looked			2 The number and percentage of children looked after with SEN / ALN:			Schools Exclusions: Cardiff schools only
In an EOTA Not ir This data	ardiff school or setting % out of county school or setting % S (not on roll at a school) % n provision % shows the total number and percentage of Cardiff childred March 2022 and where they were educated.	451 61% 219 30% 53 7% 12 2% en looked after	S	School Action % School Action Plus % School Action Plus % Statement & Under Assessment % With Individual Development Plans % his data shows the number and percentage of Cardiff children lopecial Educational Needs (SEN) and Additional Learning Needs (Aarch 2022.	44 6 6% 153 6 21% 31 6 4% booked after have	1. Atte	Number of LACE with (September 2021 to A) Number of LACE perm (September 2021 to A) This data shows the number of 2021-2022, based of endance: Average percentage of Percentage of attenda Percentage of attenda Section of attenda Correst of attenda Percentage of attenda
GCSE Re	sults:		Р	ersonal Education Plans:		Suc	cessful transition:
	umber and percentage of children looked after who ved GCSEs:			6 Personal Education Plans:		7	Successful Transition
5 or n 5 or n	hore GCSEs at A*-C, including Maths and English % hore GCSEs at A*-C % hore GCSEs at A*-G % han 5 GCSEs at grade A*-G %	9 12% 4 5% 28 38% 24 32%		Total number of LACE with a PEP this academic year%Total number of LACE with a PEP this academic year (Cardiff Schools)%Total number of LACE with a PEP this academic year (OOC Schools)%Total number of LACE with a PEP this academic year (EOTAS / No School)%	648 88% 414 87% 209 94% 37 70%		Total number of LACE Total number of LACE Total number of LACE Total number of LACE
	shows the number and percentage of Cardiff children loc GCSEs on 25 th August 2022, based on the 31 st March 2022		h	his data shows the number and percentage of Cardiff children l ad updated Personal Education Plans (PEPs) during the acaden 022, based on the 31 st March 2022 cohort.		succ	data shows the numb cessfully transitioned in ober 2022, based on th

one or more fixed term exclusion August 2022)		49
	%	11%
nanently excluded this year August 2022)		1
	%	0.02%

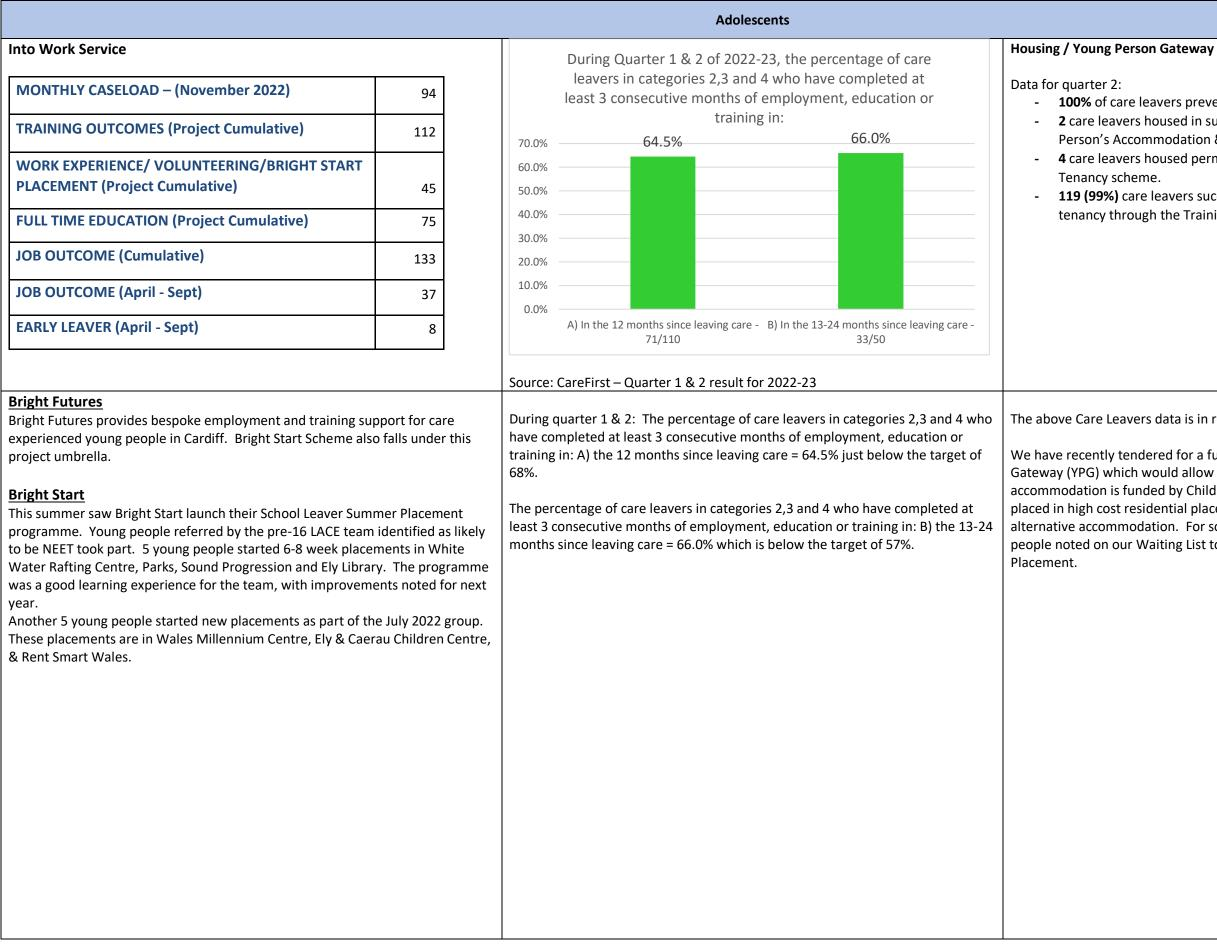
number and percentage of Cardiff children looked after nent or fixed term exclusions during the academic year on the 31st March 2022 cohort.

of attendance:	
ance (Cardiff schools)	87%
ance (EOTAS)	48%

age attendance of Cardiff children looked after in Cardiff visions during the academic year of 2021-2022, based on ort

to Employment, Education or	
E in EET on October 31st	64
%	86%
E in EET on October 31st (Cardiff)	34
%	92%
E in EET on October 31st (OOC)	20
%	87%
E in EET on October 31st (EOTAS)	10
%	71%

ber and percentage of Cardiff children looked after who into Education, Employment or Training as of 31st he 31st March 2022 cohort.



100% of care leavers prevented from becoming homeless (target is 90%). 2 care leavers housed in supported accommodation in the Young Person's Accommodation & Support Gateway.

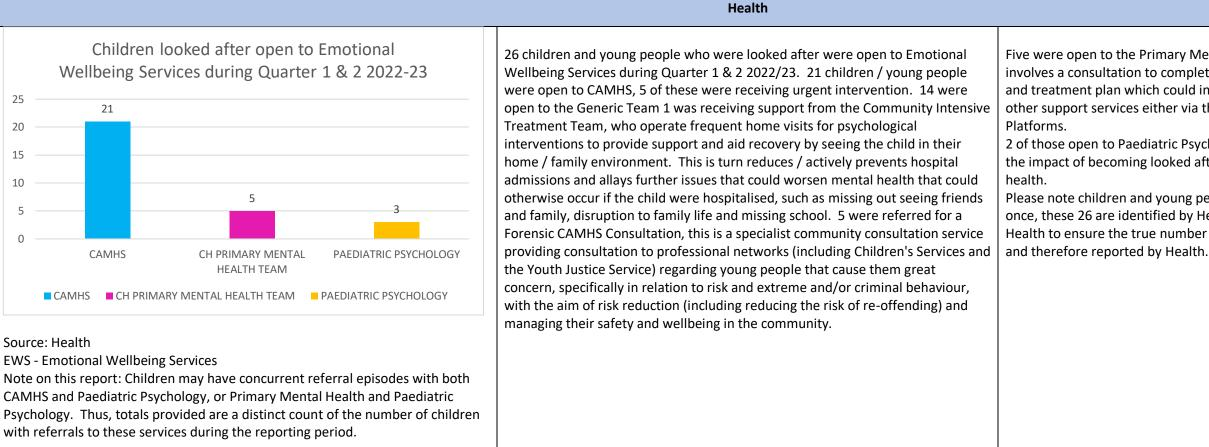
4 care leavers housed permanently in social housing through the Training

119 (99%) care leavers successfully maintaining their social housing tenancy through the Training Tenancy scheme (target 95%).

The above Care Leavers data is in relation to over 18s.

We have recently tendered for a further contract to sit under Young Person Gateway (YPG) which would allow an additional 24 units of accommodation. This accommodation is funded by Children's Services and will allow young people placed in high cost residential placements to step down (where suitable) into alternative accommodation. For some context we currently have 24 young people noted on our Waiting List to enter YPG as currently being in a Residential

CPAC Dashboard Quarter 2 2022-23



Views

Mind of My Own

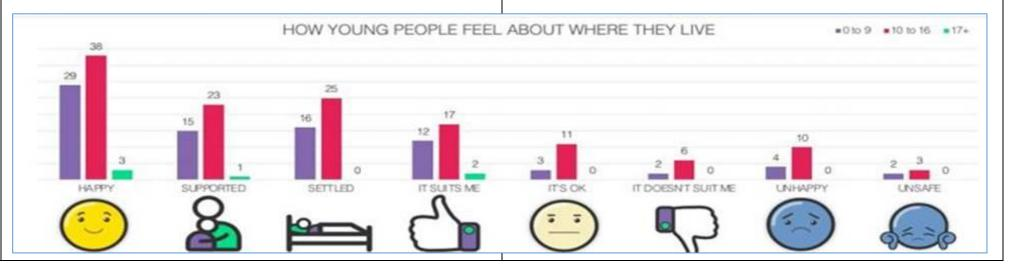
During the period of July – September 2022 we received a total of 95 One app statements. This is up by 72 statements in comparison with the same time period in 2021 where we received 23 One app statements, resulting in usage increase of 313%.

- 46 children and young people signed up to Mind of My Own during this time making a total of 220 children and young people accounts overall.
- 9 worker accounts were created resulting in a total of 266 worker accounts created in total
- 95 statements send to us in total in this time frame
- 87 were One app statements and 8 were express statements
- 82 One app statements were made by children and young people
- 5 One app statement were made by workers

Mind of My Own is a set of accessible apps that allow our children and young people to express and share their views in a way that suits them. Young people can use the app alone or with their worker to say how they are feeling, what support they need and tell their worker about things that are important to them. We are encouraging staff in Children's Services to sign up for a worker account and when the stats below were published 239 members of staff had an account.

We have been working with the IRO's as part of a project to promote and embed the use of the Mind of My Own App. Together we explored ways to increase participation of children and young people looked after in their reviews by encouraging them to submit a Mind of My Own statement in preparation for their looked after review. Each IRO completed a Microsoft form detailing the young person's name, date of review, whether the young person had a Mind of My Own account and the contact details of an individual who would be assisting the young person in submitting a statement. Over the next three months, we will be using the same approach to encourage those young people with a Child Protection Conference scheduled to submit a Mind of My Own statement.

The data below "How young people feel about where they live" shows responses from July – October 2022.



Five were open to the Primary Mental Health Team, where service delivery involves a consultation to complete an assessment before commencing a care and treatment plan which could include referral into CAMHS or the provision of other support services either via the NHS, Local Authority, 3rd Sector or via Digital

2 of those open to Paediatric Psychology were receiving consultations to assess the impact of becoming looked after on their behaviour, outlook and mental

Please note children and young people can be open to more than one team at once, these 26 are identified by Health as looked after, work is ongoing with Health to ensure the true number of children who are looked after is recorded and therefore reported by Health.